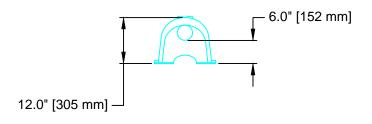
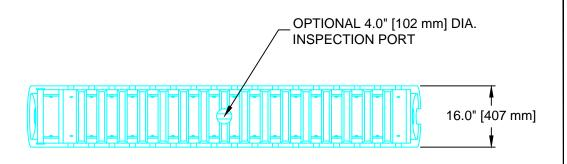



\*MAY ALSO BE USED AS AN INTERMEDIATE UNIT TO EXTEND THE LENGTH OF A RUN.







INSTALLED LENGTH ADJUSTMENT = 0.5' (0.15 m) ALL CONTACTOR EZ-24HD UNITS ARE MARKED WITH A COLORED STRIPE FORMED INTO THE PART ALONG THE LENGTH OF THE CHAMBER.



36 Hudson Rd Sudbury MA 01776



800-225-4616 www.tisales.com



P.O. Box 280 878 Federal Road Brookfield, CT 06804 www.cultec.com PH: (203) 775-4416 PH: (800) 4-CULTEC FX: (203) 775-1462 tech@cultec.com THIS DRAWING WAS PREPARED TO SUPPORT THE DESIGN ENGINEER FOR THE PROPOSED SYSTEM. IT IS THE ULTIMATE RESPONSIBILITY OF THE DESIGN KNOINEER TO ASSURE THAT THE STORMWATER SYSTEMS DESIGN IS IN FULL COMPLIANCE WITH ALL APPLICABLE LAWS AND REGULATIONS. IT IS THE DESIGN ENGINEER'S RESPONSIBILITY TO ENSURE THAT THE CULTED FORDUCTS ARE DESIGNED IN ACCORDANCE WITH CULTECS MINIMUM REQUIREMENTS. CULTEC INC. DOES NOT APPROVE PLANS, SIZING, OR SYSTEM DESIGNS. THE DESIGNING ENGINEER IS RESPONSIBLE FOR ALL DESIGN DECISIONS.

CONTACTOR EZ-24 THREE VIEW DETAIL SEPTIC APPLICATION

| CULTEC CONTACTOR® EZ-24 |                  |
|-------------------------|------------------|
| PROJECT NO: -           | DATE: 10/2014    |
| DESIGNED BY: CULTEC,INC | DRAWN BY: TECH   |
| SCALE: N.T.S.           | SHEET NO: 1 OF 1 |